BLOCK LOT	co	ONST	RUC	TION			V. FEE S 1. Bt 2. Eli 3. Pl	ectrical umbing	office us	se only)	Update	Update
Applicant Completes, Sections	COLUMN TO SERVICE STATE OF THE			,,,			4. Fi	re Protection		77777		
Applicant Completes: Sections I. IDENTIFICATION	I, II, III (optio	nal), IV, VI, ar	nd VII					evator Devices				
Proposed Work Site at:								ss 20% for Sta	te Plan Re	eview \$	11/1/1	1-1-1-1
2. Name of Owner in Fee:							8. St	ibtotal ate Permit Surr	boss Fa	\$		
Tel. ()							10. St		alarge rei	\$		
Address								ert. of Occupan	су	Selle Selection	1	111111111111111111111111111111111111111
Ownership in Fee: Public		Delivate	nicipality		zip	code	12. OI				1//	
Principal Contractor:					,			DING/SITE CH		\$		
Address				Carlotte School			50115.437	mber of Storie		RISTICS	(0	ffice use only)
71441000		1	е	-mail —			2. He	ight of Structur	е		ft.	7.1.17.15
							3. An	ea — Largest F	loor	7	sq. ft.	
License No. OR, if new home							4. No	w Building Are	a		_ sq. ft	
Home Improvement Contracto	The second second second second			The second second							_ cu. ft	The state of
Federal Emp. ID No.							100 100 100 100	x. Live Load _	- COM-UNI			
5. Architect or Engineer												
Address										tate Approved HL		
Tel. ()						_						17/11/1
6. Responsible Person in Charg										- Horacon Francis		1/12/1/1/
Tel. ()		FA	X: (.)				etlands yes		no		
IIa. PROPOSED WORK												
☐ Minor Wor	k		New Buil	ding	□ A	ddition		Demolition		VII. DESCRIPTION OF A. RESIDENTIAL (prima		
☐ Repair		- 1	Alteration	1	□ R	enovation		Reconstructi		State Specific Use:	ay dady	8
☐ Asbestos A	hat -Subch 8	-	☐ Lead Haz	ard Abatemen	u De	don Reme	disting [Annual Perm		2. Use Group, Propose	d:	
Land The Control of t			_ tours i los		FFICE USE O			Ainidai Feilli		3. Change in Use Grou		esent:
IIb. SUBCODES (Check all that apply)	Est. Cost	Plans	Date	Rejection	Approval	Re-		sion Dates	Re-	4. No. of dwelling units:	Total Units II	come-restricte
□ Building	_	Rec'd by	Rec'd	Date	Date	viewer	Approval	Rejection	viewer	Gained, Sale		
building		444	1/	2//						Gained, Rental	-	
6 🗆 Electrical			10000			177				Lost, Sale Lost, Rental	-	
Plumbing		17/1/1/	15/10	11/10/16	2000	11111	97 70	3////////		B. NON-RESIDENTIAL	(primary use)	
- Frumbing			-//	3000						State Specific Use:	(pmary Dae)	
☐ Fire Protection							111111	939 16		2. Use Group, Propos	ed:	
□ Elevator		1//	111111111111111111111111111111111111111	7/1/1	18/19/19	1/1		17 3 3/1/2		3. Change in Use Gro	up, Indicate F	resent:
TOTAL COST		1000								C. MIXED USE -List ser		
		,								D. Construct. Classificat		
III. PLAN REVIEW (optional)				R BUILDING							Propose	
DO YOU WANT: 1. Partial Releases		1. Elevati		ng Walks 5.	Refrigera			8. 🗆	Smoke C	Control Systems in Open bund Storage Tanks	Wells 12.□	Fire Alarm
						TOTAL PROPERTY NAMED IN	aces of Asser	meretra di	ALIMOI ALC			

Construction Permit Application (F100)

- 1. Fill in block and lot you can find this on your tax or water bill or look it up by using this link (<u>click here</u>). *[enter the work site address in the "Property Location" box and click "Search."]*
- 2. Street address of property where the work will occur.
- 3. The property owner's name (Owner in Fee), mailing address (if different than the work site address), telephone number and email address go here.
- 4. If owner is doing the work and the property is owner occupied, write "Owner." You do not need to rewrite your contact information.

If contractor is doing the work, fill in Contractor's business name, street address, telephone, email address, license or registration number and expiration date, and Federal Employment ID Number.

- 5. Architect or Engineer's contact information, if applicable.
- 6. Check off applicable box(es), fill in each's cost of work in the space provided, and total.
- 7. Section VI is to be filled in only for additions and new construction.
- 8. Description of Building Use for residential properties, enter "R5" in box 1 and enter "VB" on line D.

9. Inside cover of permit jacket (Certification in Lieu of Oath):

<u>Only one party signs</u>: Top section ("Owner Section") is signed by the owner IF the owner is doing the work and the property is owner-occupied. Owner checks off the applicable boxes, signs and dates.

If a contractor is doing the work and applying for the permit, the contractor fills in and signs the bottom section ("Agent Section").

	CERTIFICATION IN LIEU OF OATH							
	I. OWNER SECTION (to be completed if the applicant is the owner in fee)							
	I hereby certify that I am the owner in fee of the property listed on Page 1.							
	Mark the following applicable boxes:							
	A. () I further certify that a new home (private residence) will be constructed on this property for my own use and occupancy. This dwelling is to be occupied by myself and is not to be used for any purpose other than single familities residential use. I attest that all construction, plumbing, or electrical work will be done, in whole or in part, by me or be subcontractors under my supervision, in accordance with all applicable laws; and, I further acknowledge that sain new home is not covered under the New Home Warranty and Builders Registration Act (N.J.S.A. 46:3B-1 et seq.) and that such fact shall be disclosed to any person purchasing this property within ten years of the date of issuance of certificate of occupancy.							
	I UNDERSTAND THAT IN MARKING BOX A, I ACKNOWLEDGE THAT I AM ASSUMING RESPONSIBILITY FOR THE WORK DONE ON SAID PROPERTY, THE CONDITION OF THE PROPERTY PRIOR TO, DURING, AND AFTER ANY WORK PERFORMED, AND FOR THE PERFORMANCE OF THE SUBCONTRACTORS I HIRE, EMPLOY, OF OTHERWISE CONTRACT OR WITH WHOM I MAKE AGREEMENTS TO PERFORM WORK. I AM VOLUNTARILY AND KNOWINGLY ASSUMING THIS RESPONSIBILITY.							
	B. () I further certify the following as required by the New Jersey Uniform Construction Code, N.J.A.C. 5:23-2.15(f)1.ix:							
	I personally prepared the plans submitted for: 1) the new home referred to in A.; or, 2) an addition, alteration, renova- tion, or repair to an existing single family residence owned and occupied by myself and located on the property listed on Page 1; or, 3) a new structure that will be physically separate from, but that will be deemed part of, an axisting single family residence that is owned and occupied by myself and located on the property listed on Page 1.							
]	C. () I further certify that I will perform or supervise the following work: C.1. () Building C.2. () Fire Protection							
	I further certify that I will perform the following work: C.3. () Electrical C.4. () Plumbing							
	 D. () I agree to advise all contractors on this project that they are required to be registered with the New Jersey Division of Taxation and to comply with all New Jersey tax laws. 							
	I further certify the following as required by the Uniform Construction Code, N.J.A.C. 5:23-2.15(a)5: All required State, county, and local prior approvals have been given, including such certification as the construction official may require.							
	I understand that if any of the above statements are willfully false, I am subject to punishment.							
L	SignatureDate							
	II. AGENT SECTION (to be completed if the applicant is not the owner in fee)							
	I hereby certify the following as required by the Uniform Construction Code, N.J.A.C. 5:23-2.15(d): the proposed work is authorized by the owner in fee; and I have been authorized by the owner in fee; and I have been authorized by the owner in fee to make this application as his agent.							
	I further certify the following as required by the Uniform Construction Code, N.J.A.C. 5:23-2.15(a)5: All required State, county, and local prior approvals have been given, including such certification as the construction official may require.							
	I agree to advise all contractors on this project that they are required to be registered with the New Jersey Division of Taxation and to comply with all New Jersey tax laws.							
	I understand that if any of the above statements are willfully false, I am subject to punishment.							
	() Check if contractor.							
	Agent Nama							
	Agent Name							
	PAUL 1988							
	Telephone ()							
	Signature							

	ONSTRUCTION	Date Issued			
UNIVORV CONSTRUCTION	ERMIT	Permit #			
IDENTIFICATION Block	Lot Qualifica	ation Code			
Work Site Location	Contractor	Contractor			
	Address				
Owner in Fee	12 Section (1.5 - 1.5 Section (1.5 Section (4			
Address	Address Tel. () Lie No or Bldre Rep No.				
Tel. ()					
[] ELEVATOR DEVICES [] ASBES (Subcha	ROTECTION [] DEMOLITION TOS ABATEMENT [] OTHER pler 8 only) e within one (1) year of date of issuance, or	Electrical Plumbing Fire Protection Elevator Devices Other DCA State Permit Fee Cert. of Occupancy			
if construction ceases for a period of six (Other				
Estimated Cost of Work \$	20 20 20 20 20 20 20 20 20 20 20 20 20 2	Total			
		Check No			
Construction Official	Date	CashCollected by			


Construction Permit (F170)

- 1. Block and Lot of the property goes here. You can find this number on your tax bill or <u>click here</u>.
- 2. The street address of the property being worked on goes here.
- 3. The property owner's name (Owner in Fee), mailing address (if different than the work site address), and telephone number go here.
- 4. The Contractor's business name, address, telephone number, and Home Improvement Contractor's registration number date go here.
 - If you are doing the work yourself and you are the owner, write "Owner."
- 5. Check off the applicable box for each of the subcode technical sections included.
- 6. Brief but complete description of the proposed work goes here.
- 7. Total the cost of work of each subcode technical section and enter amount here.

BUILDING SU TECHNICAL SEC A. IDENTIFICATION—APPLICANT: COMPLE		Date Received Control # Date Issued Permit #				
Work Site Location	Qualification Code	record and am authorized to make this application. Signature				
	e-mail	D. TECHNICAL SITE DATA				
Addressstreet Contractor:	e-mail zip code					
Home Improvement Contractor Registration No Federal Emp. ID No.	NoExp. Date b. or Exemption Reason (if applicable):					
[] No Plans Required [] All	NSPECTIONS	TYPE OF WORK: FEE (Office Use Or S				
B. BUILDING CHARACTERISTICS Use Group Present Proposed No. of Stories Height of Structure Area — Largest Floor New Bitg. Area/All Floors Volume of New Structure Max. Live Load Max. Occupancy Load	If Industrialized Building: ft. State Approved HUD sq. ft. Est. Cost of Bldg. Work: sq. ft. 1. New Bldg. Cu. ft. 2. Rehabilitation \$	[] Other [] Demolition Administrative Surcharge \$ Minimum Fee \$ State Permit Surcharge Fee \$ TOTAL FEE \$ 1 White = Inspector Copy 2 Canary = Office Copy	_			

Building (F110)

- 1. Block and Lot of the property goes here. You can find this number on your tax or water bill or <u>click here</u>.
- 2. The street address of the property being worked on goes here.
- 3. The property owner's name (Owner in Fee), mailing address (if different than the work site address), telephone number and email address go here.
- 4. The Contractor's business name, address, telephone number, email address, Home Improvement Contractor's registration number/expiration date, and Federal Employer ID Number go here. For new homes, fill in the Builder's Registration Number.
 - * If you are doing the work yourself and you are the owner AND the property is owner occupied, write "Owner."
- 5. Building Characteristics: Use Group is "R-5" for single family residential dwellings. Construction Classification is VB for wood frame structures. Use groups and construction classifications other than single family residential should be listed on your plans. Fill in the other information asked for in this section only for additions and new construction.
- 6. Estimated cost of Work: This amount should be the cost of materials plus the amount a contractor would charge for labor, even if you're doing the work yourself. You may exclude from this amount items not covered by the building code such as painting, trimwork, kitchen cabinetry. The State of New Jersey requires this amount to be as accurate as possible; if these numbers are not realistic your permit application will be denied.
 - Line 1 for additions and new construction. Line 2 for everything else. Line 3 total the two figures.
- 7. The signature of the owner or contractor goes here.
- 8. A brief but complete description of the work goes here. Example: 12' x 22' rear deck; Kitchen renovation and remove wall; Renovate 3-fixture bath; Add 2-fixture bath to basement; etc.
- 9. Type of work gets checked off here. TIP: Renovations are considered "Rehabilitation."



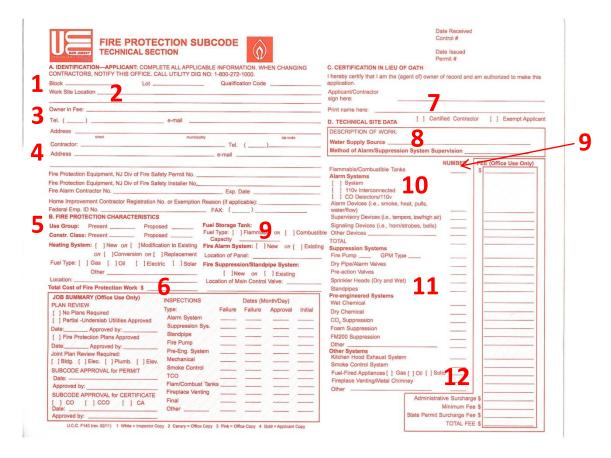
Electrical (F120)

- 1. Block and Lot of the property goes here. You can find this number on your tax or water bill or click here.
- 2. The street address of the property being worked on goes here.
- 3. The property owner's name (Owner in Fee), mailing address (if different than the work site address), telephone number and email address go here.
- 4. The Contractor's business name, address, telephone number, email address, Electrical License number/expiration date, and Federal Employer ID Number go here.
 - * If you are doing the work yourself and you are the owner AND the property is owner occupied, write "Owner."
- 5. Electrical Characteristics: Use Group is "R-5" for single family residential dwellings. Use groups and construction classifications other than single family residential should be listed on your plans.
 - * Be sure to fill in Utility Company if electrical service is part of the project.
- 6. Estimated cost of Work: This amount should be the cost of materials plus the amount a contractor would charge for labor, even if you're doing the work yourself. The State of New Jersey requires this amount to be as accurate as possible; if these numbers are not realistic your permit application will be denied.
- 7. If owner is doing the work and the property is owner occupied, owner signs here, prints name and checks "exempt applicant." If contractor is doing the work, the contractor signs, prints name and affixes seal.
- 8. A brief but complete description of the work goes here.
- 9. List the quantity for each type of electrical device here. Include "size" details where applicable.




Plumbing (F130)

- 1. Block and Lot of the property goes here. You can find this number on your tax or water bill or click here.
- 2. The street address of the property being worked on goes here.
- 3. The property owner's name (Owner in Fee), mailing address (if different than the work site address), telephone number and email address go here.
- 4. The Contractor's business name, address, telephone number, email address, Plumbing or HVAC License number/expiration date, and Federal Employer ID Number go here.
 - * If you are doing the work yourself and you are the owner AND the property is owner occupied, write "Owner."
- 5. Plumbing Characteristics: Use Group is "R-5" for single family residential dwellings. Use groups and construction classifications other than single family residential should be listed on your plans.
 - * Be sure to fill in septic size and water service size, if it applies to the project.
- 6. Estimated cost of Work: This amount should be the cost of materials plus the amount a contractor would charge for labor, even if you're doing the work yourself. The State of New Jersey requires this amount to be as accurate as possible; if these numbers are not realistic your permit application will be denied.
- 7. If owner is doing the work, owner signs here, prints name and checks "exempt applicant." If contractor is doing the work, the contractor signs, prints name and affixes seal.
- 8. A brief but complete description of the work goes here.
- 9. List the quantity for each type of plumbing fixture here. *Tip:* Water Closet is a toilet; lavatory is a bathroom sink.



Fire (F140)

- 1. Block and Lot of the property goes here. You can find this number on your tax or water bill or click here.
- 2. The street address of the property being worked on goes here.
- 3. The property owner's name (Owner in Fee), mailing address (if different than the work site address), telephone number and email address go here.
- 4. The Contractor's business name, address, telephone number, email address, License number/expiration date, and Federal Employer ID Number go here.
 - * If you are doing the work yourself and you are the owner AND the property is owner occupied, write "Owner."
- 5. Fire Protection Characteristics: Use Group is "R-5" for single family residential dwellings. Use groups and construction classifications other than single family residential should be listed on your plans.
 - * Check off all of the applicable boxes in the Heating System section.
- 6. Estimated cost of Work: This amount should be the cost of materials plus the amount a contractor would charge for labor, even if you're doing the work yourself. The State of New Jersey requires this amount to be as accurate as possible; if these numbers are not realistic your permit application will be denied.
- 7. If owner is doing the work, owner signs here, prints name and checks "exempt applicant." If contractor is doing the work, the contractor signs, prints name.
- 8. A brief but complete description of the work goes here. Water Supply Source only needs to be filled in for Fire Sprinkler systems.
- 9. Storage Tank fuel type and capacity is listed here. Tank quantity is indicated at right.
- 10. Fire and Smoke Alarm devices and quantity go here, then fill in total amount.
- 11. Fire Suppression devices and quantity go here.
- 12. List quantity and indicate fuel type of fuel-fired appliances (water heater, boiler, furnace) and chimney liners.



Mechanical (F145)

- 1. Block and Lot of the property goes here. You can find this number on your tax or water bill or click here.
- 2. The street address of the property being worked on goes here.
- 3. The property owner's name (Owner in Fee), mailing address (if different than the work site address), telephone number and email address go here.
- 4. The Contractor's business name, address, telephone number, email address, License number/expiration date, and Federal Employer ID Number go here.
 - * If you are doing the work yourself and you are the owner AND the property is owner occupied, write "Owner."
- 5. Mechanical Characteristics: Use Group is "R-5" for single family residential dwellings. Use groups and construction classifications other than single family residential should be listed on your plans.
 - * Check off all of the applicable boxes in the Heating System section.
- 6. Estimated cost of Work: This amount should be the cost of materials plus the amount a contractor would charge for labor, even if you're doing the work yourself. The State of New Jersey requires this amount to be as accurate as possible; if these numbers are not realistic your permit application will be denied.
- 7. If owner is doing the work, owner signs here, prints name and checks "exempt applicant." If contractor is doing the work, the contractor signs, prints name, and affixes seal (if applicable).
- 8. A brief but complete description of the work goes here.
- 9. List the quantity for each type of mechanical fixture.